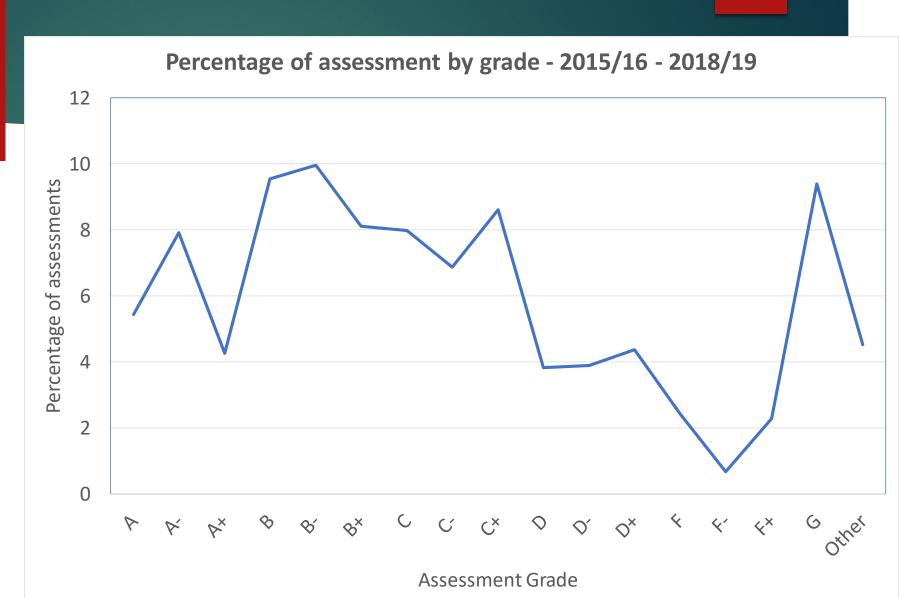




"Tell me what you want, what you really, really want..."

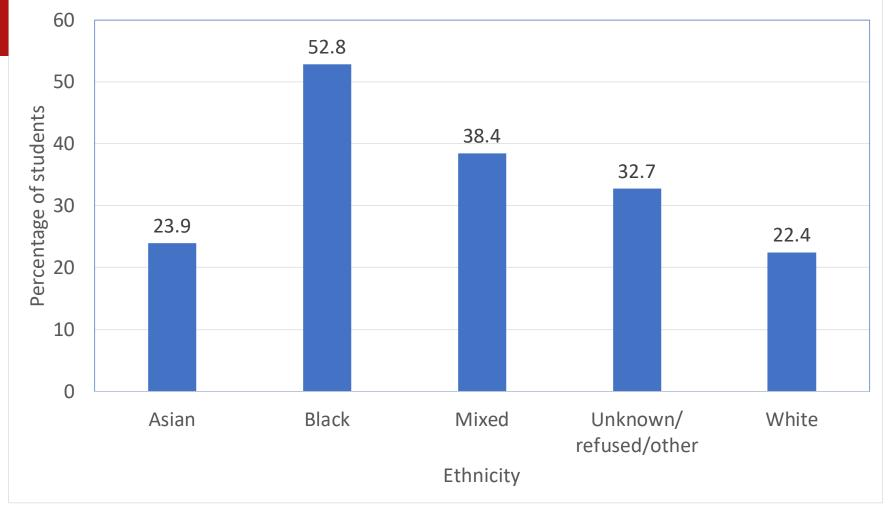
What students want after nonsubmission of an assignment

Sam King – Learning Development Tutor Alison Loddick – Learning Development Tutor Tim Curtis – Programme Leader, Integrated Foundation Year Nearly 10 % of assignments were G Grades (non-submission) including exams – 2015/16- 18/19



More than half of black students have not submitted at least one assignment







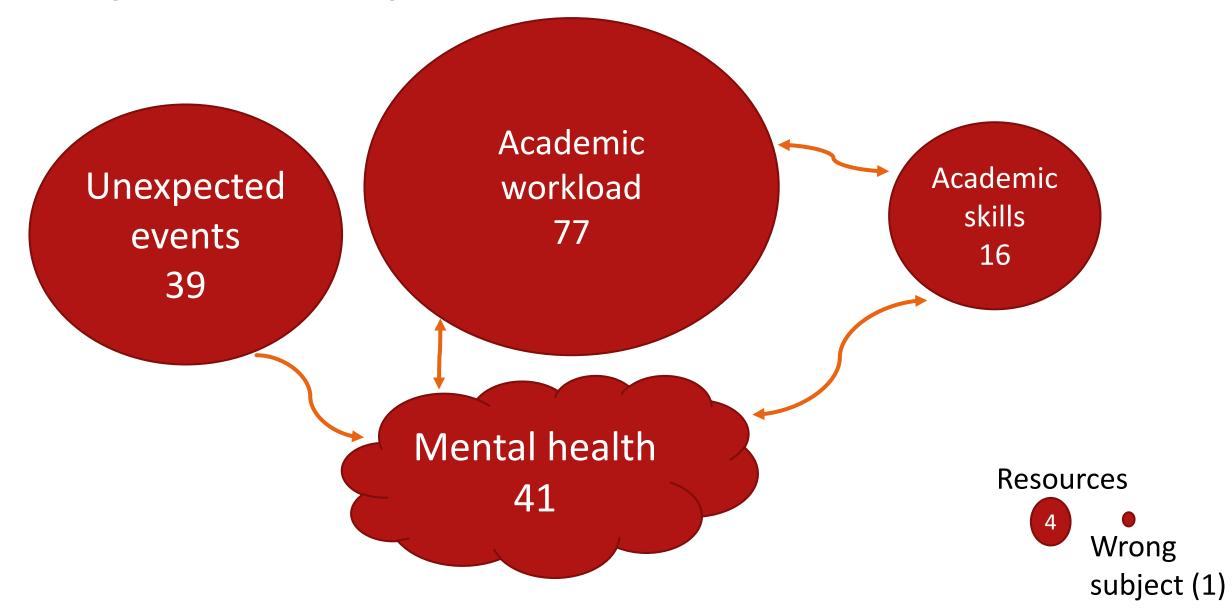
Method

► A qualitative survey was sent out to current undergraduate students who had a non-submission in 21/22

- Over 3,000 students were sent a survey
- ▶ 178 responses (5.5%)

Please could you tell us why you couldn't meet the deadline for your assignment submission?

Why couldn't you meet the first deadline?



Comparing ethnicities – although limited numbers. White students are more likely to have an unexpected event and Black students other time commitments

	White Student		Black Students		
	No of		No of		
Reason for non-submission	comments	%	comments	%	
Unexpected events	27	31.76	7	12.73	
Academic workload - Time management	15	17.65	11	20.00	
Academic workload - Other commitments	16	18.82	18	32.73	
Mental Health	20	23.53	14	25.45	
Academic skills	5	5.88	3	5.45	
Resources	2	2.35	2	3.64	
!	1		ı		
Total	85		55		

Although small numbers, White students tended to have more health problems and bereavements than Black students

White Student		Plack Students		
White Student		Black Students		
No of		No of		
comments	%	comments	%	
7	8.43	5	9.43	
3	3.61	3	5.66	
3	3.61	2	3.77	
2	2.41	1	1.89	
3	3.61	1	1.89	
	0.00	1	1.89	
2	2.41			
		1	1.89	
1	1.20			
9	10.84	10	18.87	
2	2.41	4	7.55	
4	4.82	4	7.55	
8	9.64	2	3.77	
18	21.69	3	5.66	
1	1.20	2	3.77	
19	22.89	10	18.87	
1	1.20	4	7.55	
1	1.20			
1	1.20	2	3.77	
83		53		
	No of comments 7 3 3 3 2 3 2 1 9 2 4 8 18 1 1 19 1	No of comments % 7 8.43 3 3.61 3 3.61 2 2.41 3 3.61 0.00 2 2.41 1 1.20 9 10.84 2 2.41 4 4.82 8 9.64 18 21.69 1 1.20 1 9 22.89 1 1.20 1 1.20 1 1.20	No of comments % comments 7 8.43 5 3 3.61 3 3 3.61 2 2 2.41 1 3 3.61 1 0.00 1 1 2 2.41 4 4 4.82 4 8 9.64 2 18 21.69 3 1 1.20 2 19 22.89 10 1 1.20 4 1 1.20 2	

Although small numbers, Black students tend to have more responsibilities outside of studies than White students

	White Student		Black Students	
	No of		No of	
Reason for non-submission	comments	%	comments	%
Workload	7	8.43	5	9.43
Lack of time	3	3.61	3	5.66
Unaware of deadline	3	3.61	2	3.77
Lack of planning	2	2.41	1	1.89
Lack of knowledge	3	3.61	1	1.89
Poor teaching		0.00	1	1.89
Lack of support	2	2.41		
Too uncomfortable to ask for help			1	1.89
Work/life balance	1	1.20		
Caring	9	10.84	10	18.87
Other responsibilities	2	2.41	4	7.55
Work	4	4.82	4	7.55
Bereavement	8	9.64	2	3.77
Health	18	21.69	3	5.66
Pregnancy	1	1.20	2	3.77
Mental Health	19	22.89	10	18.87
Low energy/motivation	1	1.20	4	7.55
No study space	1	1.20		
Technology	1	1.20	2	3.77
Total	83		53	

What have you been able to do to enable yourself to meet subsequent deadlines?

129 students answered this question.

What students have done:



- ▶ They have changed their approach to study (85)
- ▶ They have found additional support (21)
- ▶ They have used mitigating circumstances or extension processes (9)
- ▶ They have attended to mental health issues (6)



BUT

Some students felt they couldn't change anything(9)

Changed approaches to study:



Managing time better / starting assignments earlier



Allocating more time to study



Removing distractions to study



Attending lectures

Less desirable changes (8 students)?



Pulling all-nighters before a deadline



Missing lectures / not attending university to give more time for assignments



Taking anxiety tablets before deadline

Those who said they couldn't change anything (9 students)

The reasons given for their G grade were:

- 4 mental health
- 3 family
- 2 work
- 1 lack of motivation
- 1 bad teacher

Is there any additional help that would help you to meet your deadlines?

112 students answered this question.

The university should:

give additional support – from lecturers in particular. 20% of those want someone to reach out to them

"Someone to check in and ask how it's going"

"More support and university/ lecturers understanding there is life outside of university and lecturers and university is not always the priority" "Having more approachable lecturers and feeling more supported"

The university should: space deadlines more and be more flexible with deadlines and giving extensions

"allow a third submission"

"leniency from lecturers; if we require an extension please just approve it"

"don't put the deadlines so close together, especially after the dissertation"

The university should: communicate more clearly

"introduce them [deadlines] in classes earlier"

"Stop changing when the dates are"

"more communciation organisation and detailed info from staff"

The university should:

Improve resources on the Virtual Learning Environment (NILE)

"for tutors to have their module documents (inclduing slides, pdf files etc) on Nile instead of leaving it blank it could really help" "more support for online learning/ resources [...] some lecturer's powerpoints make little sense to follow unless you are able to attend the face-to-face session"

"An easier way to access the information on Nile"

Ethnicity differences

What students have changed - No significant differences

Ethnicity	Changed approach to study	Get additional support	Mit circs and	Student feels can't change anything	Total (unique)
White (64)	54.69%(35)	17.19%(11)	9.38%(6)	3.13%(2)	71.88%(46)
Black (43)	65.12%(28)	11.63%(5)	2.33%(1)	2.33%(1)	76.74%(33)
Asian (9)	55.56%(5)	22.22%(2)	0%	22.22%(2)	100%(9)
Mixed (7)	42.86%(3)	0%	0%	28.57%(2)	71.43%(5)
Other (2)	50%(1)	0%	50%	0%	100%(2)
Total (125)	57.60%(72)	14.40%(18)	6.40%(1)	5.60%(7)	76%(95)

What students want - Clear communication from the university is 90% significant between Black and White students


Ethnicity	Academic support	Clear communicatio n from university	Deadlines and Extensions	Nothing noted	Total (unique)
White (64)	17.19%(11)	10.94% (7)	14.06%(9)	15.63%(10)	51.56%(33)
Black (43)	20.93%(9)	2.33%(1)	11.63%(5)	20.93%(9)	51.16%(22)
Asian (9)	11.11%(1)	11.11%(1)	22.22%(2)	22.22%(2)	66.67%(6)
Mixed (7)	14.29%(1)	0%	28.57%(2)	14.29%(1)	57.14%(4)
Other (2)	0%	0%	0%	50%	50%(1)
Total (125)	17.60%(22)		14.40%(18)	18.40%(23)	

Takeaways:

- ▶ Students want to 'feel' supported need to offer more support/scaffolding than currently including proactively reaching out to students. How can this be managed with large cohorts? Can LD fill this gap?
- Need to make sure that communication to students both in class and via the VLE is standardised, accurate and easily accessible
- We need further research to understand any differences between White and Black students.

Any questions?





If you would like to contact us, please email:

Samantha.King@Northampton.ac.uk

Alison.Loddick@Northampton.ac.uk

Tim.Curtis@Northampton.ac.uk